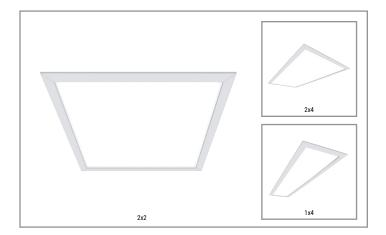
Project	Catalog #	Туре	
Prepared by	Notes	Date	



Metalux CGT LED Backlit Panel Typical Applications Offices • Education • Healthcare • Retail

Interactive Menu

- Order Information page 2
- Photometric Data page 4
- Product Warranty

Product Certification









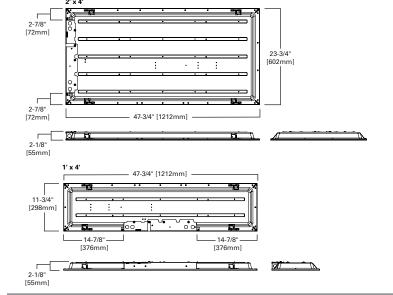


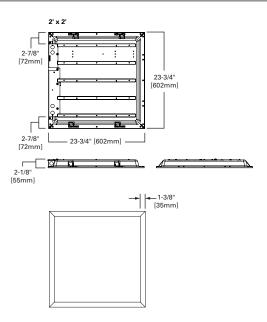


Top Product Features

- · Steel housing is post-painted to increase efficacy, facilitate installation, and inhibit corrosion
- · Acrylic micro-optics provide uniform illumination across the entire lens
- · Extruded aluminum door frame with welded and ground mitered corners, tightly seals to the housing for optimal performance and aesthetics
- 2-1/8" overall height ideal for shallow plenums
- Projected lumen maintenance based on TM21 testing standards is >L84, @60,000 hours

Dimensional and Mounting Details







Metalux

Ordering Information/Performance

UNV (120-277)

					Delivered	W	atts	Efficacy	(lm/W)	Input Cu	rrent (A)
Catalog	Size	UPC	ССТ	CRI (Min)	Nominal Lumens	120V	277V	120V	277V	120V	277V
14CGT4035C		080083879526	3500K	80	4189			106	108		
14CGT4040C	1x4	080083879540	4000K	80	4351	39.4	38.8	110	112	0.33	0.15
14CGT4050C		080083879861	5000K	80	4351			110	112		
22CGT3535C		080083880003	3500K	80	3449			110	109		
22CGT3540C	2x2	080083880027	4000K	80	3582	31.4	31.7	114	113	0.2	0.09
22CGT3550C		080083880041	5000K	80	3582			114	113		
24CGT4535C		080083880089	3500K	80	4268			110	112		
24CGT4540C		080083880102	4000K	80	4432	38.8	38	114	117	0.33	0.15
24CGT4550C]	080083880126	5000K	80	4432			114	117		
24CGT5535C	2x4	080083880164	3500K	80	5139			110	111		
24CGT5540C		080083880188	4000K	80	5337	46.8	46.4	114	115	0.39	0.18
24CGT5550C	1	080083880201	5000K	80	5337			114	115		

^{*} All SKUs stocked in multiple North American DC's.

347V

Catalog	Size	UPC	ССТ	CRI (Min)	Delivered Nominal Lumens	Watts	Efficacy (Im/W)	Input Current (A)
14CGT4035C-347		80083880249	3500K	80	4190		105	
14CGT4040C-347	1x4	80083880263	4000K	80	4351	39.9	109	0.11
14CGT4050C-347		80083880287	5000K	80	4351		109	
22CGT3535C-347		80083880409	3500K	80	3449		106	
22CGT3540C-347	2x2	80083880423	4000K	80	3582	32.6	110	0.09
22CGT3550C-347		80083880454	5000K	80	3582		110	
24CGT4535C-347		80083880492	3500K	80	4268		113	
24CGT4540C-347		80083880515	4000K	80	4432	37.9	117	0.11
24CGT4550C-347	0.4	80083880539	5000K	80	4432		117	
24CGT5535C-347	2x4	80083880577	3500K	80	5139		110	
24CGT5540C-347		80083880591	4000K	80	5337	46.7	114	0.13
24CGT5550C-347		80083880614	5000K	80	5337		114	

^{*} All SKU's stocked at Canada DC(s). 347V SKUs not available at Elk Grove Village.

Options			
Catalog	Description	Example	Notes
EL7W (1)	7W EM Pack, Installed	22CGT3540-EL7W	Remote Indicator/Test Switch
EL10W (1)	10W EM Pack, Installed		Remote Indicator/Test Switch
EL14W (1)	14W EM Pack, Installed	14CGT4040C-EL14W	Remote Indicator/Test Switch
EL10WSD (1), (2)	10W EM Pack with self-diagnostic, Installed		Remote Indicator/Test Switch
EL14WSD (1), (2)	14W EM Pack with self-diagnostic, Installed		Remote Indicator/Test Switch
A3/8-4/18GDIM	6' Length, 3/8" Cable, 2 Wire, 2 Dimming Leads, Ground	24CGT4535C-A3/8-4/18G DIM	
A3/8-5/18GDIM	6' Length, 3/8" Cable, 3 Wire, 2 Dimming Leads, Ground	24CGT5540C-A3/8-5/18G DIM	
EL7W-A3/8-5/18GDIM	7W EM Pack, Installed, and 6' Flex, 3/8" Cable, 3 Wire, 2 Dimming Leads, Ground	14CGT4050C-EL14W-A3/8-5/18GDIM 22CGT3535C-EL7W-A3/8-4/18GDIM	EL7W and EL14W can be used with any of the optional flex. EM pack is always specified before (to the left of) the flex, in the catalog number.

Notes: (1) Factory installed with integral test switch/indicator/laser test. For approximate delivered lumens multiply the lumens per watt of the desired fixture by the wattage of the emergency battery pack (100 lm/W x 7=700 lumens). IES-format photometry for luminaire under emergency operation available. Battery option increases total height by 1 inch. (2) Emergency Battery Pack and Flex Conduit Options are not available in 347V.



Surface Mounting Options

Catalog No.	Description	UPC	Α	В
CGTSURF24	2x4 CGT Surface Mount Kit	080083083107	24-5/8" [625mm]	48-5/8" [1235mm]
CGTSURF22	2x2 CGT Surface Mount Kit	080083083121	24-5/8" [625mm]	24-5/8" [625mm]
CGTSURF14	1x4 CGT Surface Mount Kit	080083083145	12-5/8" [321mm]	48-5/8" [1235mm]
ĺ				

Note: Cannot be used with EL7W or EL14W options.

Drywall Frame Kit

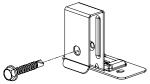
Catalog No.	Description	UPC	Size
DF-24W-U	2x4 dry wall frame kit	662401232970	2x4
DF-22W-U	2x2 dry wall frame kit	662401232963	2x2
DF-14W-U	1x4 dry wall frame kit	662401232949	1x4

Suspension Kit

Catalog	UPC	Description
FPSUS2	080083802784	2 point Y-hanger suspension kit includes aircraft cable, carabiner, ceiling connection, SO cord, cord connectors and round 4" J-box cover plate
Mounting height Min.=7-1/4" [184 Max.=27" [286mr	mm]	

Ceiling Retention				
Catalog	UPC			
CGTEQ	080083083084			

Required by some local codes. Order one set for each fixture (Four clips per kit)

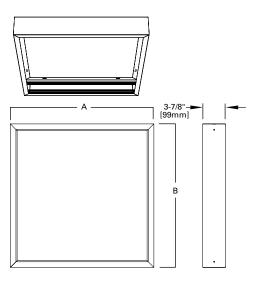


Shipping Data

	1x4	2x2	2x4
Product Weight (lb.)	7.3	6.8	11.9
Packaged Weight (lb.)	8.4	8.4	14.5
Pallet Qty	54	72	36
Pallet Size	52x40	52:	ĸ49

Load Data

THD	<15% THD
PF	>.94 PF



Metalux CGT

Product Specifications

Construction

- Robust die-formed steel back plate is post-painted to ensure durability
- Housing is absent of holes to resist debris/bug intrusion
- Aluminum door frame with mitered corners, tightly fastened to the housing

Mounting

- Integral grid clips provided and include suspension / wire retention features
- Grid clip includes fold up hang points. Use FPSUS2 or other desired suspension methods for direct suspension
- · "Earthquake clip" accessories available
- Junction box constructed of code gauge galvanized steel with access plate
- Multiple Trade size KO provided and JBox is suitable for up to 12AWG wiring
- Surface and suspension kits available for use in grid or hard surfaces
- Factory installed flexible with dimming leads available

Controls

- Standard UNV 120 277V driver with 0-10V dimming, 10% standard
- · Optional 347V driver with 0-10V dimming driver
- Can be used with tile mounted sensor or other remote mount controls

Flectrica

- Projected lumen maintenance based on TM21 testing standards is >L84 @60,000 hours
- Driver rated for FCC part 15 Class B for use in residential or commercial applications
- LEDs are 80 CRI (minimum) and available in 3500K, 4000K, and 5000K CCT

Emergency Options

- 120V-277V integral emergency battery pack comes in 7-watts, 10-watt, or 14-watts
- Self-diagnostic emergency battery available in 10 or 14-watts (NFPA® 101® Life Safety Code®)
- Constant power to the LED system for controlled, predictable discharge
- Integrated test switch/indicator light visible from floor
- · Min. 90-minute backup period for code compliance
- Integral emergency transfer relay available for generator equipped power systems

Optical Shielding

- Acrylic micro-optics enable uniform distribution of the LEDs for uniform lens illumination
- Frosted lens with smooth pattern delivers uniform illumination across the entire lens
- Durable lens with surface texture to minimize scratch and impact damage

Compliance

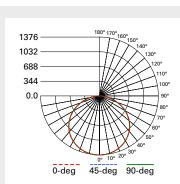
- cULus listed for 25C ambient environments, indoor applications
- · IC rated for direct insulation contact
- Damp location listed
- · IESNA LM-79 and LM-80 standards compliant
- DesignLights Consortium® Qualified and classified for DLC Standard, refer to www.designlights.org for details.
- Suitable for State of California Title 24 high efficacy luminaire
- · FCC part 15 class B (residential) compliant

Warranty

- · Five year warranty
- Extended warranty to 10 years available

Photometric Data



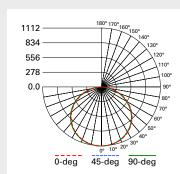


14CGT4040C

Electronic Driver
Linear LED 4000K
Spacing criterion: (II) 1.31 x mounting
height, (\perp) 1.31 x mounting height

Lumens: 4351 Input Watts: 39.4W Efficacy: 110.4 LPW

Test Report: 14CGT4040C.IES



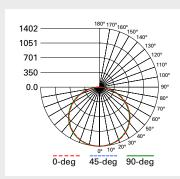
22CGT3540C

Electronic Driver Linear LED 4000K

Spacing criterion: (II) 1.32 x mounting height, (\perp) 1.32 x mounting height

Lumens: 3582 Input Watts: 31.4W Efficacy: 114.1 LPW

Test Report: 22CGT3540C.IES

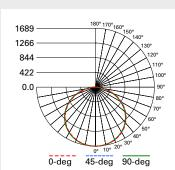


24CGT4540C

Electronic Driver
Linear LED 4000K
Spacing criterion: (II) 1.31 x mounting
height, (\perp) 1.31 x mounting height

Lumens: 4432 Input Watts: 38.8W Efficacy: 114.2 LPW

Test Report: 24CGT4540C.IES



24CGT5540C

Electronic Driver Linear LED 4000K

Spacing criterion: (II) 1.31 x mounting height, (\perp) 1.31 x mounting height

Lumens: 5337 Input Watts: 46.8W Efficacy: 114.0 LPW

Test Report: 24CGT5540C.IES

www.cooperlighting.com